

The Group of INTERLINK

Opportunity Day

Year End 2019

10 March 2020

AGENDA



GROUP OVERVIEW

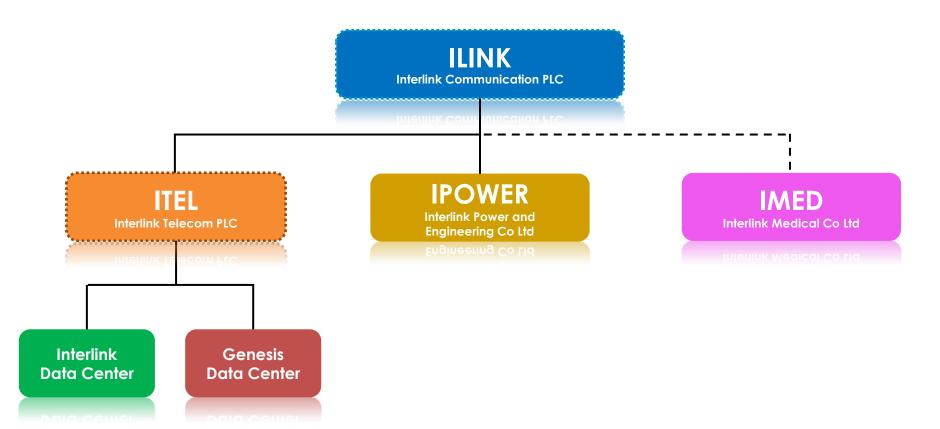
GROUP MILESTONE



1987	Established Interlink Holding Limited
1995	 Registered Interlink Communication Company Limited as a company whose majority shareholder is Interlink Holding Limited to run "Distribution Business"
2004	 Interlink Communication Company Limited was converted to Public Company Limited being listed on the Market for Alternative Investment (mai) on 20 August 2004 under the stock name "ILINK"
2007	 Registered Interlink Telecom Company Limited as a subsidiary company whose 100% of total shares is held by Interlink Communication Public Company Limited to penetrate the new market running "Telecom Business"
2008	Registered Interlink Power and Engineering Company Limited as a subsidiary company to run "Engineering Business"
2013	 ILINK expanded 4 more branches to cover 4 main regions (North, North East, East, and South) over Thailand ILINK launched the 2-acre Distribution Center and R&D Center
2015	Increased registered capital and transferred ILINK to be listed on the Stock Exchange of Thailand (SET) on 19 August 2015
2016	 Spun off Interlink Telecom Company Limited to be listed on the Market for Alternative Investment (mai) on 14 September 2016 under the stock name "ITEL"
2019	Established Interlink Medical Company Limited expecting to diversify into "Healthcare Technology Business"

GROUP STRUCTURE





BUSINESS ANALYSIS

DISTRIBUTION BUSINESS

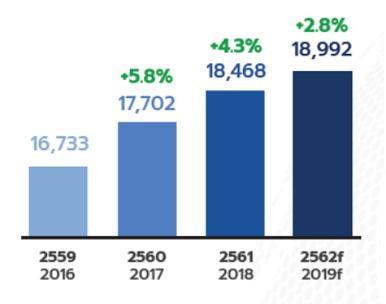


"We are the Biggest Network Cabling Importer & Distributor in Thailand and CLMV"

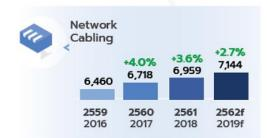
Core Products

- Cabling Products
 - LAN cable
 - Fiber Optic Cable
 - FTTH Cable
- 2 Networking Products
 - POE Switch
 - Network Switch
 - Access Point
- 3 Racks
 - 19" LINK Rack
 - 19" GERMAN Rack
 - Data Center Rack

มูลค่าตลาดอุปกรณ์สื่อสารใช้สาย ปี 2559-2561 และประมาณการปี 2562



หน่วย : ล้านบาท (Million 🗗)





Source: nstda.com

DISTRIBUTION BUSINESS



Customers 🕰



Competitors **

- Cabling Products
 - LINK 50%
 - Commscope (10%+10%)
 - Furukawa 10%
 - Panduit 5%
 - Limaz 5%
 - Others 10%

- 2 Networking Products
 - CISCO 50%
 - LINKSYS 10%
 - Huawei 10%
 - TP-LINK 20%
 - Zyxel 5%
 - Others 5%

- 3 Racks
 - GERMAN 40%
 - LINK 15%
 - Cheval 15%
 - PERFOMA 10%
 - Map 5%
 - PpowerC 5%
 - Others 10%

As of December 2019

TELECOM BUSINESS



"We are a Fiber Optic Network Provider & Data Center Provider"

Recurring revenue

Data Service

Data Center

70%

Non-Recurring revenue

Network Installation

30%



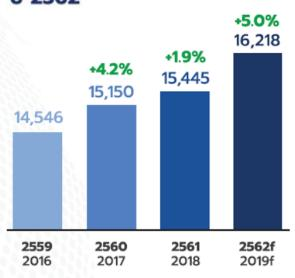








มูลค่าตลาดบริการสื้อสารข้อมูล ปี 2559-2561 และประมาณการ ปี 2562



หน่วย : ล้านบาท (Million 🗦)

Source: nstda.com

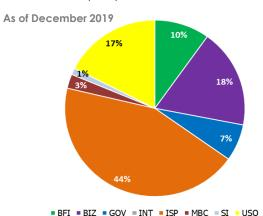
TELECOM BUSINESS



Customers 🕰

Data Service

focus on ISP, BIZ, GOV and BFI



❖ Data Center

Banks 85%, Government Sectors 10%, Others 5%

❖ Network Installation

Data Service Customers, NBTC, PEA, MEA, Royal Thai Army

Competitors **

- 1 Data Service
 - AIS
 - DTAC
 - TRUE
 - TOT
 - Jasmine
 - ITEL
 - Utel
 - Symphony
 - ALT

- 2 Data Center
 - Supernap
 - INFT
 - CAT
 - TOT
 - Interlink
 - Genesis

- 3 Network Installation
 - ITEL
- TRUE
- Utel
- AIS
- Planet
- TOT
- Sky
- Others

ENGINEERING BUSINESS



"We are a Professional in Electrical Engineering Turnkey Project"

Projects 🐞

- o Submarine Cable
- Power Substation
- o Transmission Line
- Underground Cable

Customers &

 Government Sector such as PEA, MEA, EGAT, AOT etc

Competitors **

- Interlink (& Japan)
- Italian Thai (& Sweden)
- Gunkul (& Italy)
- RSS (& China)
- Others









BUSINESS PORTFOLIO





Distribution

- o B2B Trading
- Organic Growth
- o Low Risk

- 70 % Recurring Revenue
- 30% Project Services
- Outstanding Growth
- Low to Medium Risk

Telecom





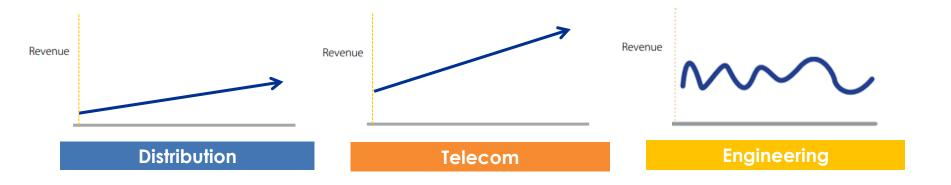
Engineering

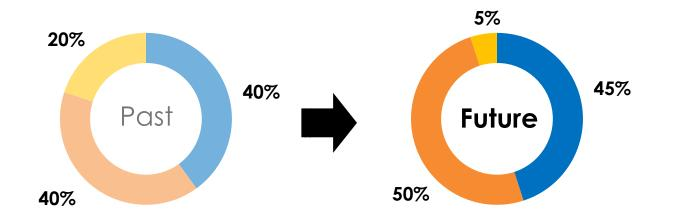
- 100% Project Services with Government
- Unpredictable Growth
- o High Risk

BUSINESS STRATEGY

NEW REVENUE CONTRIBUTION

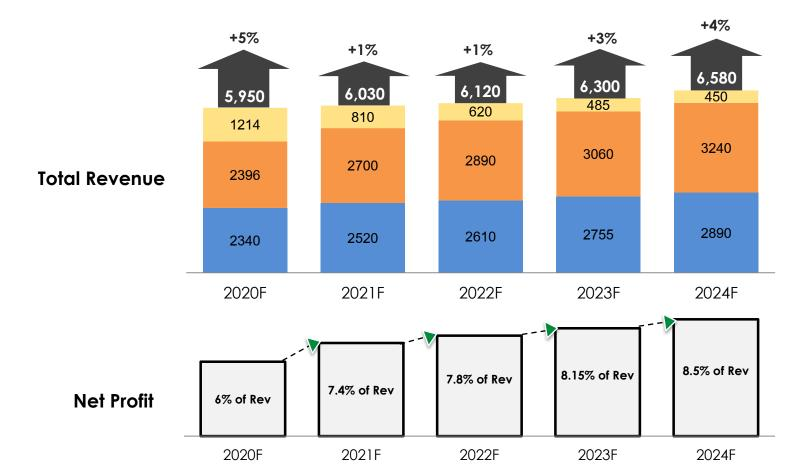






PROFIT-ORIENTED STRATEGY

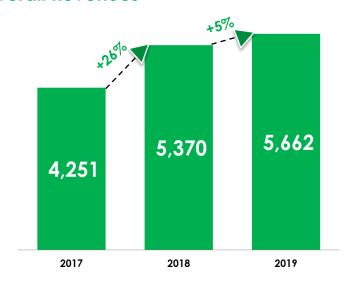






Revenue

Overall Revenues

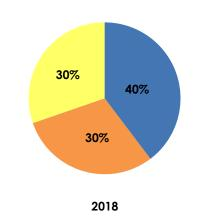


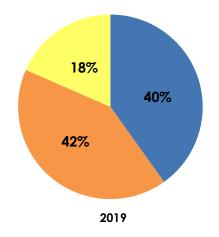
5,662 Million Baht +5% YoY YE 2019 Revenues

Revenue by Business

•	Distribution	2,272 MB	+7% YoY
•	Telecoms	2,345 MB	+45% YoY
•	Engineering	1,045 MB	-36% YoY

Revenue Contribution

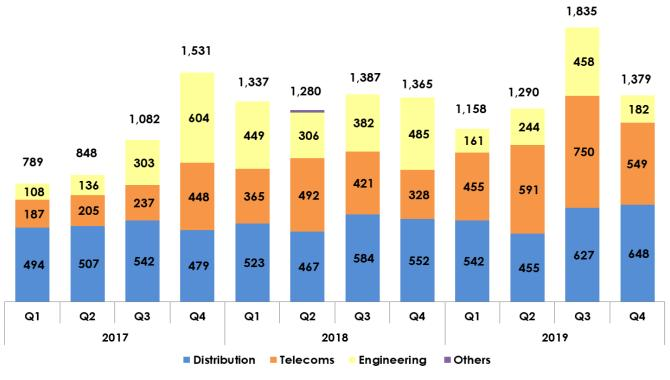






Revenue

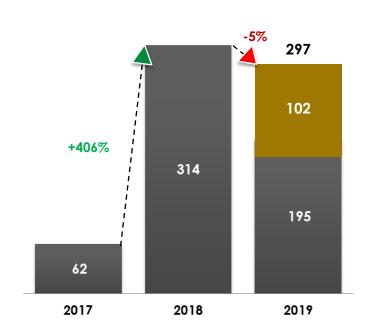
Revenue by Quarter



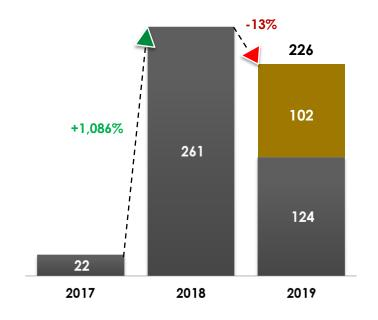


Net Income

Net Income before NCI



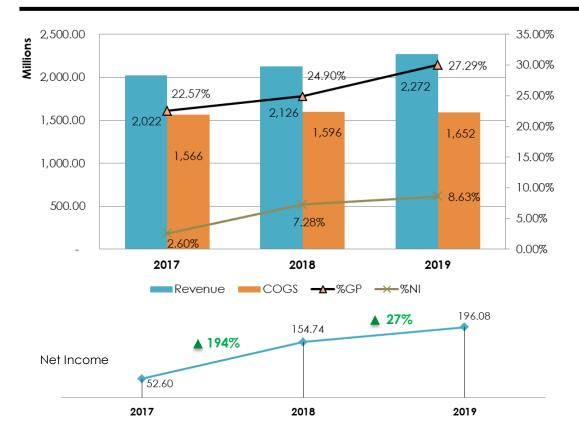
Net Income after NCI







Distribution Business: %GP and %NI improved from year to year



Rev increased from Best Seller Products

- LAN Cable
- Fiber Optic Cable
- Racks

2,272 Million Baht

2019 Dis Revenue

+7% YoY

%GP mainly grew on Cabling Products

& Networking Products

- Aggressive price negotiation with suppliers
- Falling copper price -5% YoY
- USD Depreciation -6% YoY

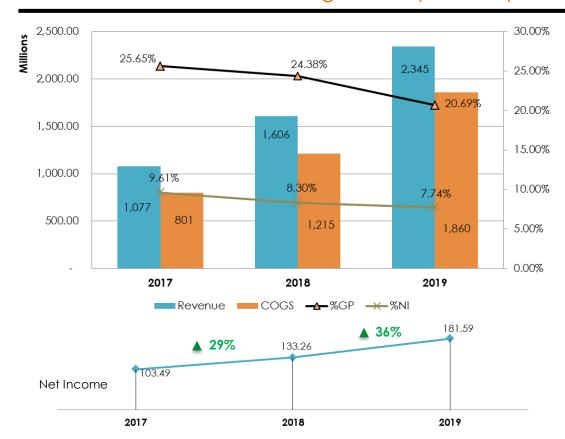
196 Million Baht

2019 Dis Net Income

+27% YoY



Telecom Business: Revenue significantly developed from Data Service/ Installation



Rev increased from Data Service/ Installation

Data Service +26% YOY

- Higher number of circuits
- Higher number of customers

Network Installation +67% YOY

- USO-2 Project
- DMS Project

2,345 Million Baht

2019 Tele Revenue

+45% YoY

%GP dropped from an increase in underground duct rental, cost of service of USO Phase 1, and the project mix of 2019

181 Million Baht

2019 Tele Net Income

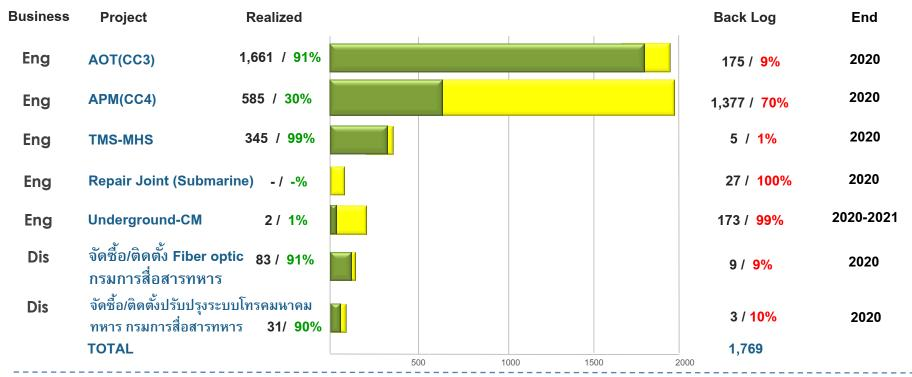
+36% YoY

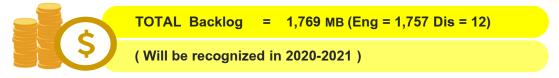
DISTRIBUTION/ ENGINEERING: Backlog as of 31 Dec 2019



Realized

Back log

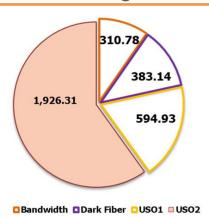




TELECOM: Backlog as of 31 Dec 2019



Revenue Backlog



DATA SERVICE

Q4'19 = 3,215.16* MB

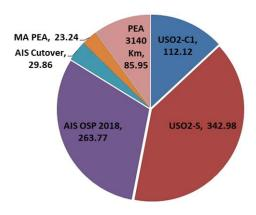
(Q3'19 = 3,742.21 MB)



DATA CENTER

Q4'19 = 51.09 MB

(Q3'19 = 74.56 MB)



NETWORK INSTALLATION

Q4'19 = 857.92 MB

(Q3'19 = 864.58 MB)

* Reclassify USO2 MRC to Installation by 369.14 MB as a result of change in estimation (No effect in total contract)

TOTAL =
$$4,124.17 \text{ MB}$$
 (Q3'19 = $4,681.35 \text{ MB}$)

RECENT UPDATES

DISTRIBUTION BUSINESS





- New Cabling Products
- Focus more on 19" Racks
- Expand Distribution Center
- Automatic Warehouse
- Digital MarketingSocial Media
- Operations

- Factory Visit
- Price Negotiation
- Good Relationship
- Marketing Expense
- Trainings
- Best Seller Products
- TOR & Data Sheet
- Megaprojects

TELECOM BUSINESS





Increase Quality (Front) Increase Efficiency (Back) Control Cost

- Secure "Contract on hand"
- Renew contracts
- Get new contracts
- Get new projects

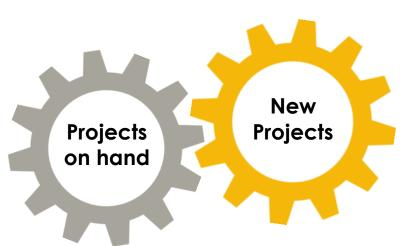
- No surprise on "Installation"
- Standardize the process
- "One" Database
- Improve project management

- Control follow of billing to reduce loss or late invoice
- Set & follow up monthly revenue plan
- Set & monitor budget of capital and operation expenditure
- Fixed bottle neck operation

 Reduce cost of network equipment at least 20%

ENGINEERING BUSINESS





- Control & Save Policy
- Backlog = 1,757MB (will be recognized during 2020 and 2021)
- Got Lesson learnt from the past mistakes (AOT Projects)
- Aim new projects in our professional field with 20% Gross Profit
- Revenue Contribution: <u>not</u> <u>more than 5% of overall</u> <u>revenues</u>

2020 Project Status 🐞

✓	งานสนับสนุนเพื่อการปรับปรุงสายเคเบิลใต้น้ำ 33KV	19.8 MB
	เกาะคอเขา จ.พังงา	

√	Substation	สวนผึ้ง	จ.ราชบุ	รี	141	MB
----------	------------	---------	---------	----	-----	----

✓ Substation วชิรบารมี จ.พิจิตร 161 MB

✓ Submarine Cable เกาะสมุย จ.สุราษฎร์ธานี 1,230 MB

🗸 Submarine Cable เกาะปันหยี จ.พังงา 144 MB

Upcoming Projects

- 🗅 🐧 งาน Spare Part#1 Submarine Cable ~ 60 MB
- 🔾 งาน Spare Part#2 Submarine Cable ~ 70 MB
- Submarine Cable เกาะสีชัง จ.ชลบุรี ~ 700 MB
- O Submarine Cable เกาะเต่า จ.สุราษฎร์ธานี ~1,750 MB

DIVIDEND PAYMENT



BOD approved to pay out dividend in terms of stock and cash from the 2019 operating results as follow



Stock Dividend Payment of

15:1 (Existing share: Stock dividend)

Cash Dividend Payment of

THB 0.03741 per share

Key Dates

Ex-dividend Date May 11, 2020

Dividend Payment Date May 22, 2020

2020 UPDATES



Unrealized Loss on Exchange Rate

- Budget cost of CC4 (APM Project) was revised to reflect the real fx rate as of December 31, 2019
- Unrealized Gain/Loss on Exchange Rate will rarely affect the 2020 operating results

2020 New Accounting Standard

- TFRS 9: Financial Instruments
- TFRS 16: Leases

Foreign Currency Rates vs Selling Price

- USD Appreciation/ Depreciation
- Price list has been adjusted twice a year

COVIT-19

- Stock Management
- Multiple suppliers in several countries

2020 UPDATES



5G Technology in Thailand

- Telecommunications market keeps growing
- Higher and stable connectivity
- Cabling and networking products are in high demand

AOT Projects

Both projects will be completed by this year (2020)

CC3



CC4 (APM Project)





THANK YOU







02-666-1111 ir@interlink.co.th www.interlink.co.th

NOTE...

